100mm (4") Fan Range **Domestic Range**





- · Designed for wall, ceiling or window mounting, this comprehensive range offers a wide selection of models for use in bathrooms and
- Quiet and efficient, the 100mm (4") series has an impressive extract rate of 85m³/hr, 23 litres per second, and is available in the eleven options detailed opposite.
- · The units are all manufactured using high ABS thermoplastics for strength and durability, aesthetics and easy cleaning.
- · Power is provided by a single phase induction motor with pre-oiled bearings for a long, maintenance- free life.
- Designed to comply with the Building Regulations on Ventilation (F1).



Technical Details

Cat. No. **Product type**

100mm (4") Wall/Ceiling Fans

XF100S Standard model for remote switching XF100P As above supplied with pullcord switch

XF100T Timer model incorporating integral adjustable electronic timer (1-20 mins)

XF100TP As above but with pullcord override switch. Requires no switched live Humidity control which is adjustable between 40% RH and 95% RH XF100H

Complete with integral adjustable timer (1-20 mins)

XF100HP As above but with pullcord override switch. Requires no switched live

XF100PIR PIR activated model which switches on as a person enters the room and runs on after the room is vacated. There is no need to connect to

a separate switch Timer adjustable between 1-20 mins. Requires no

switched live

100mm (4") Window Fans

WF100P Pullcord model

WF100T Timer model incorporating integral adjustable timer (adjustable 1-20

mins) Complete with pullcord switch

WF100H Humidity control which is adjustable between 40% RH and 95%

Complete with integral adjustable timer (1-20 mins)

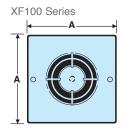
WF100PIR PIR activated model which switches on as a person enters the room

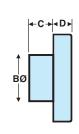
and runs on after the room is vacated. There is no need to connect to a separate switch Timer adjustable between 1-20 mins. Requires no

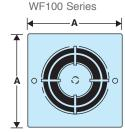
switched live

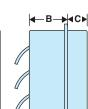
Dimensions (mm)

PRODUCT	Α	В	С	D
XF100	163	98Ø	45	30
WF100	163	60	30	









Packaging

XF100 Series in outers of 10 measuring 370mm x 200mm x 560mm - weight 7kgs

WF100 Series in outers of 10 measuring 360mm x 210mm x 570mm - weight 9kgs

Installation

XF100 Series designed for wall mounting (pullcord version wall mounting only) through 100mm (4") diameter flexible or rigid pipes or Manrose low profile, flat channel ducting systems.

WF100 Series designed for window mounting through a standard 115 -155mm Ø hole.

Electrical

220-240V - AC. 50Hz . Single phase consuming 15 Watts. These fans are double insulated and do not require an earth. All wiring must comply with current IEE regulations. A double pole isolating switch, having a contact separation of at least 3mm in all poles, must be used with a 3 amp fuse fitted. The fan must not be accessible to a person using either the shower or bath and mounted a minimum of 1.8 metres from the floor.

Additional Data

100mm (4") Range Maximum pressure: 20 p.a. Fan speed: 2400 r.p.m. Sound volume: 41.0 dB(A)

Maximum operating temperature: 40°C.

Performance Graph

XF/WF100 Series 85m3/hr, 23 l/s

